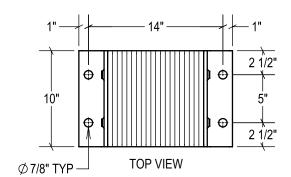
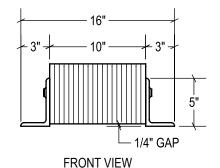


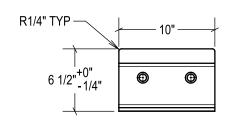


P1 CONFIG.

P2 CONFIG.

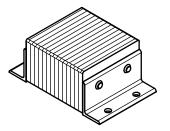




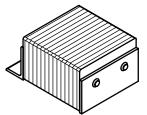


SIDE VIEW

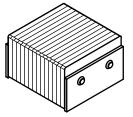
**STANDARD** model #: LB610-14 part #: 24-2060 Bolted (2) Sides



P1 CONFIG. model #: LB610-14/P1 part #: 24-2061 Welded (1) Side



P2 CONFIG. model #: LB610-14/P2 part #: 24-2062 Welded (2) Sides



ESTIMATED GROSS SHIPPING WEIGHT = 44 LBS

## SPECIFICATIONS:

FURNISH AND INSTALL LAMINATED RUBBER DOCK BUMPERS AS PROVIDED BY METRO DOCK. LAMINATED PADS SHALL BE MADE FROM REINFORCED TRUCK TIRES CUT TO 6.125" x10" PUNCHED AND ASSEMBLED THROUGH 3/4" RODS BETWEEN 3" x 5" x 3/8" STRUCTURAL STEEL UNDER 1, 500LBS OF PRESSURE. FINISH OF EXPOSED METAL SHALL BE PAINTED WITH WATER-BASED AND LEAD-FREE PAINT OR HOT-DIPPED GALVANIZED (OPTIONAL).

ALL DIMENSIONS ARE ± 1/8" UNLESS SPECIFIED OTHERWISE

DRAWN BY: DATE: T.CHUNG 2018-12-12 CHECKED BY: DATE:

THE INFORMATION CONTAINED IN THIS DRAWING IS THE SOLE PROPERTY OF METRO DOCK ANY REPRODUCTION IN PART OR AS A WHOLE IS PROHIBITED.





Α



DESCRIPTION:

## **LAMINATED RUBBER BUMPER LB610-14**

1:10		MKT_LB610-14	
SCALE:	SHEETS:	DRAWING NUMBER:	

REV: 1